





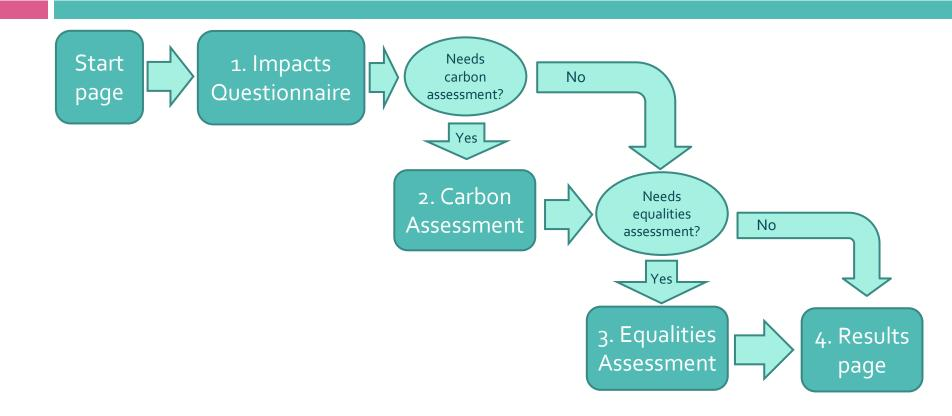
Carbon and co-benefits Decision Support Tool Webinar

Decision Support Tool Walk-through





Tool flowchart



Start page of the Tool

Introduction

This Decision Support Tool allows users to self-assess the impact of the proposed policies, initiatives, or services against your local authority's policy frameworks. It provides decision makers with a high-level assessment of how a Decision meets policy goals and can facilitate a process of revising Decisions to more fully meet these goals. Where more detailed assessment is needed, users should consult other tools that lead to a full assessment of specific impact areas as indicated (e.g. Environmental Impact Assessment, Cost Benefit Analysis). Users self-assess against nine impact areas (Equalities, Health, Resilience & Adaptation, Housing, Economy, Mobility & Connectivity, Carbon, Nature & Environment, Consumption and Production and your local authority's climate change target). Depending on your answers, you may then be directed into a self-reported Carbon Assessment tab, where your paper will be compared to relevant best practice. If your paper impacts on people with 'protected characteristics', you will be directed to the Equalities Impact Assessment tab.

Note that the Carbon Assessment does not yet assess embodied carbon and the tool does not go into the detail of intersectionality with regard to equality and inclusion impacts. As such, it is important that users take an 'overview approach' when using this tool to inform decision-making at your local authority.

Contents of this tool

This tool comprises the following sections. Instructions for each section are detailed on the relevant pages.

<u>Step 1: Impacts Questionnaire</u> ← *Get started by clicking on this link.*

Step 2: Simple Carbon Assessment

Step 3: Equalities Impact Assessment (if applicable)

Step 4: Results

Overview information	Please complete all fields
Name of policy / initiative / service to be assessed	
Author(s)	
Date of Assessment	
Document Version	
Corporate objective being addressed	
Department / function carrying out the assessment	
Who is responsible for the	
implementation of the policy / initiative / service? (function head / department manager)	
Brief description of the proposal or decision	
Value (£)	
Is this a strategy document?	•
If this is a strategy document will this strategy have an impact over multiple years?	_
Which area (e.g., name(s) of town or ward) does this policy / initiative / service apply to?	

1. Impacts Questionnaire

- The Impacts Questionnaire is divided into 9 Impact Areas:
 - 1. Equality and Inclusion
 - 2. Health
 - 3. Resilience and Adaptation
 - 4. Housing
 - 5. Economy
 - 6. Mobility and Connectivity
 - 7. Carbon, Nature and Environment
 - 8. Consumption and Production
 - 9. Climate Change Target
- each Impact Area has questions about different aspects of your proposed project or policy
- □ you answer these from a drop-down menu + text box for comments and explanation
- the Tool produces a RAG rating for each impact area + your comments

1. Impacts Questionnaire

Drop down menu responses – available for each question

Yes, with long lasting and/or significant positive impact. The proposal or decision has positive impacts that are long lasting (3 or more years) and/or are significant for large numbers of residents and/or a significant proportion of a particular group or community.

Yes, with short term (3 years or less) or limited positive impact. The proposal or decision has positive impact, but will be limited in its effects or have a short lifespan.

No, the decision or proposal has no discernable positive or negative impact. It will not affect any discernible positive or negative change.

Yes, but with short term (3 years or less) or limited negative impact. The proposal or decision has negative short term or limited impacts.

Yes, but with long lasting (more than 3 years) or severe negative impact. The proposal or decision has negative impacts that are long lasting (3 or more years) and/or are significant for large numbers of residents and/or a significant proportion of a particular group or community.

How the Tool rates each impact area – based on your answers

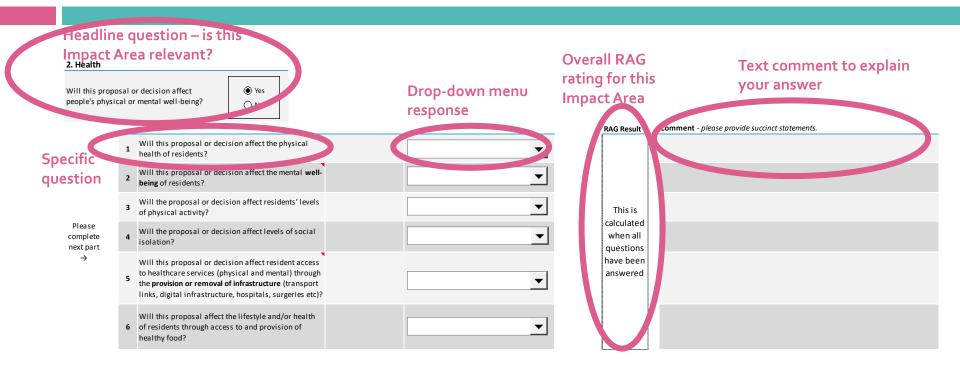
All green. The proposal or decision is expected to have positive impacts overall, whether long or short term.

Equal number of red and green OR at least one red. The proposal or decision has both positive and negative impacts OR have net neutral impact with equal positive and negative overall outcomes. Careful consideration of trade-offs is recommended.

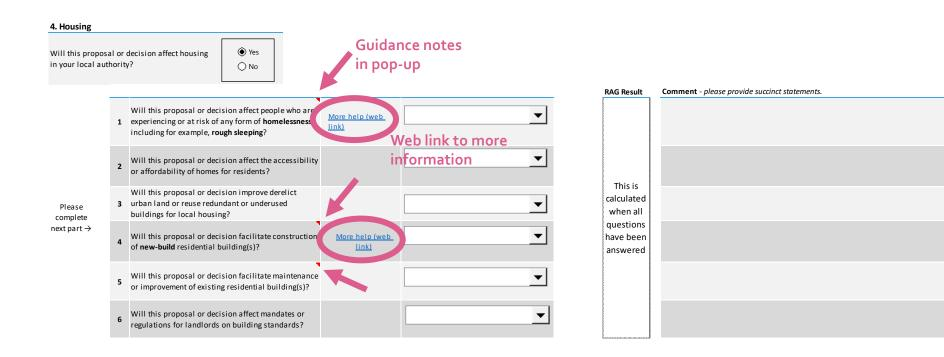
Mostly red, with at least one green. Careful consideration of trade-offs is necessary.

All red. The proposal or decision is expected result to negative impacts overall. It should receive most attention for mitigation or be avoided. Clear and evidenced justification to progress this proposal will be required.

1. Impacts Questionnaire – impact areas



1. Impacts Questionnaire – impact areas



2. Simple Carbon Assessment

- Based on your responses to the Impacts Questionnaire, the Tool selects appropriate parts of the Carbon Assessment for you to complete
- □ The questions take a variety of formats:
 - Yes/no answers
 - Numerical answers
 - text box answers
- Your responses are scored against best practice for reducing carbon emissions

2. Simple Carbon Assessment

 Each section of the Carbon
 Assessment then gets a colourcoded rating – using a different system to the Impacts
 Questionnaire

Grey: No associated carbon impacts expected for decision.

Green: In the simple assessment the decision meets the highest standard in terms of practice and awareness.

Blue: In the simple assessment the decision meets most of the associated best practice with a good level of awareness.

Brown: In the simple assessment the decision only partially meets associated best practice and/or awareness is lacking, significant room for improvement.

Black: In the simple assessment the decision does not meet best practice and/or there is insufficient awareness of carbon impacts.

□ Note that "insufficient awareness" – i.e. not having an answer – gets the lowest rating

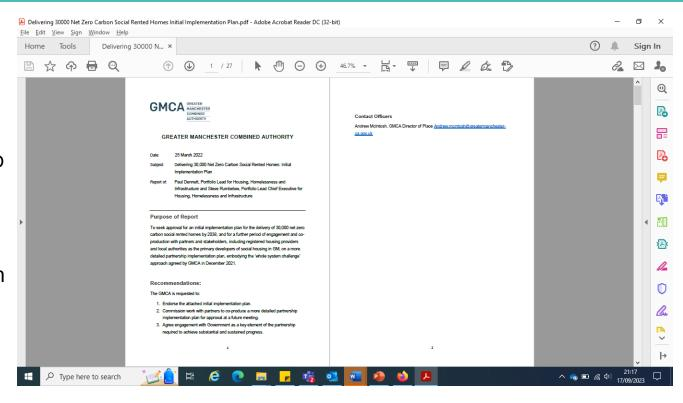
3. Equalities Assessment

- Depending on your responses to the Impacts Questionnaire, you may be directed to complete the Equalities Assessment
- □ 3 sub-sections
 - High level information about project
 - 2. Relevance for particular groups and issues
 - 3. Record of process who you've engaged and consulted with, when
- Stand alone section doesn't produce a RAG rating for the Results
- If you already have an Equalities impact process, you can just give link to that

□ SWITCH SCREEN TO THE EXCEL TOOL – FILLING IN SOME SECTIONS 'LIVE'

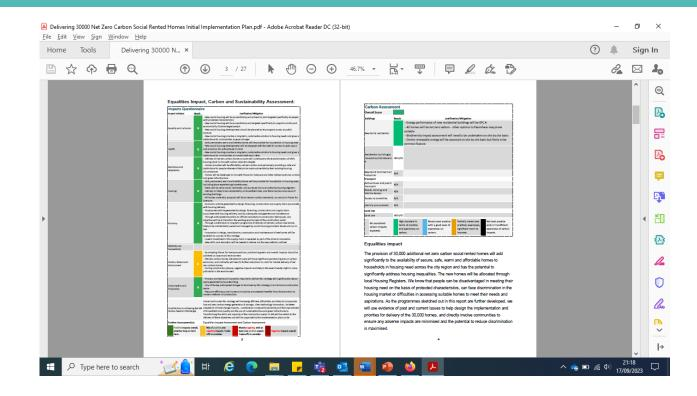
4. Results – real world example

This is a GMCA decision paper, concerning *'Delivering'* 30,000 Net Zero Carbon Social Rented Homes: Initial Implementation Plan



4. Results – real world example

Pages 3 and 4 of the paper show the Results from the Tool





www.cast.ac.uk

